NTEGRITY





innovation

community

PEOPLE

sellence

respect

AWARENESS



Mississippi Department of Mental Health

ANNUAL REPORT



aupity/

collaboration

tegrity

AWARENESS

people



Supporting a Better Tomorrow... Today

Mississippi Department of Mental Health

respect





www.dmh.ms.gov December 2014

Mississippi Department of Mental Health

Board of Mental Health Members

Sampat Shivangi, M.D.
Mr. George Harrison
Manda Griffin, Ph.D.
Ms. Rose Roberts, LCSW
Jim Herzog, Ph.D.
Mr. Robert Landrum
Hon. J. Richard Barry

DMH Executive Director

Ms. Diana S. Mikula

DMH Deputy Director

Mr. Matt Armstrong

DMH Bureau Directors

Mr. Matt Armstrong, Bureau of Intellectual and Developmental Disabilities

Dr. Jerri Avery, Bureau of Alcohol and Drug Services

Ms. Wendy Bailey, Bureau of Outreach, Planning and Development

Mr. Jake Hutchins, Bureau of Mental Health Community Services

Ms. Kris Jones, Bureau of Quality Management, Operations and Standards

Mr. Kenneth Leggett, Bureau of Administration

Dr. Marc Lewis, Bureau of Mental Health

Mission, Vision and Core Values

DMH Mission

Supporting a better tomorrow by making a difference in the lives of Mississippians with mental illness, substance abuse problems and intellectual/developmental disabilities, one person at a time.

Vision

We envision a better tomorrow where the lives of Mississippians are enriched through a public mental health system that promotes excellence in the provision of services and supports.

A better tomorrow exists when...

- All Mississippians have equal access to quality mental health care, services and supports in their communities.
- People actively participate in designing services.
- The stigma surrounding mental illness, intellectual/developmental disabilities, substance abuse and dementia has disappeared.
- Research, outcomes measures, and technology are routinely utilized to enhance prevention, care, services, and supports.

Core Values & Guiding Principles

People We believe people are the focus of the public mental health system. We respect the dignity of each person and value their participation in the design, choice and provision of services to meet their unique needs.

Community We believe that community-based service and support options should be available and easily accessible in the communities where people live. We believe that services and support options should be designed to meet the particular needs of the person.

Commitment We believe in the people we serve, our vision and mission, our workforce, and the community-at-large. We are committed to assisting people in improving their mental health, quality of life, and their acceptance and participation in the community.

Excellence We believe services and supports must be provided in an ethical manner, meet established outcome measures, and are based on clinical research and best practices. We also emphasize the continued education and development of our workforce to provide the best care possible.

Accountability We believe it is our responsibility to be good stewards in the efficient and effective use of all human, fiscal, and material resources. We are dedicated to the continuous evaluation and improvement of the public mental health system.

Collaboration We believe that services and supports are the shared responsibility of state and local governments, communities, family members, and service providers. Through open communication, we continuously build relationships and partnerships with the people and families we serve, communities, governmental/nongovernmental entities and other service providers to meet the needs of people and their families.

Integrity We believe the public mental health system should act in an ethical, trustworthy, and transparent manner on a daily basis. We are responsible for providing services based on principles in legislation, safeguards, and professional codes of conduct.

Awareness We believe awareness, education, and other prevention and early intervention strategies will minimize the behavioral health needs of Mississippians. We also encourage community education and awareness to promote an understanding and acceptance of people with behavioral health needs.

Innovation We believe it is important to embrace new ideas and change in order to improve the public mental health system. We seek dynamic and innovative ways to provide evidence-based services/supports and strive to find creative solutions to inspire hope and help people obtain their goals.

Respect We believe in respecting the culture and values of the people and families we serve. We emphasize and promote diversity in our ideas, our workforce, and the services/supports provided through the public mental health system.

Statutory Authority of the Department of Mental Health

The Mississippi Department of Mental Health was created in 1974 by an Act of the Mississippi Legislature, Regular Session, as outlined in Sections 41-4-1 et seq. of the Mississippi Code of 1972, Annotated. The statute placed into one agency mental health, alcohol/drug abuse, and intellectual and developmental disabilities programs which had previously been under the direction of the State Board of Health, the Interagency Commission on Mental Illness and Intellectual and Developmental Disabilities, the Board of Trustees of Mental Institutions, and the Governor's Office. The statute also addresses the Department of Mental Health's responsibilities concerning services for persons with Alzheimer's disease and other dementia.

The **network of services** comprising the public system is delivered through **three major components:**

State-operated programs The four state comprehensive behavioral health programs, the five IDD regional programs, a mental health community living program, and two specialized programs for adolescents. These programs serve designated counties or service areas in the State and provide inpatient psychiatric, chemical dependence, forensic, limited medical/surgical hospital services, some community mental health services in areas near the state comprehensive psychiatric hospitals, intermediate care program services for persons with intellectual and developmental disabilities, and a range of community services for persons with developmental disabilities. Nursing services are also located on the grounds of two of the state comprehensive psychiatric programs.

Regional community mental health/mental retardation centers operate under the supervision of regional commissions appointed by county boards of supervisors comprising their respective service areas. The 14 regional centers make available a range of community-based mental health, substance abuse, and in some regions, intellectual and developmental disabilities services. The governing authorities are considered regional and not state-level entities. The Department of Mental Health is responsible for certifying, monitoring, and assisting the regional community mental health centers. These regional community mental health centers are the primary service providers with whom the Department of Mental Health contracts to provide community-based mental health and substance abuse services.

Other nonprofit service agencies/organizations, which make up a smaller part of the service system, are certified and may also receive funding through the Department of Mental Health to provide community-based services. Many of these non-profit agencies may also receive additional funding from other sources. Programs currently provided through these nonprofit agencies include community-based alcohol/drug abuse services, community services for persons with developmental disabilities and community services for children with mental illness or emotional problems.

Mobile Crisis Response Teams

In an effort to expand crisis services in the community, DMH provided grants to the 14 Community Mental Health Centers to establish Mobile Crisis Response Teams. Mobile Crisis Response Teams provide communitybased crisis services that deliver solution -focused and recovery-oriented behavioral health assessments and stabilization of crisis in the location where the individual is experiencing the crisis.



Mobile Crisis Response Teams work hand-in-hand with local law enforcement, Chancery Judges and Clerks, and the Crisis Stabilization Units to ensure a seamless process. Without mobile crisis intervention, an individual experiencing a crisis may be inappropriately and unnecessarily placed in a jail, holding facility, hospital, or inpatient treatment program. The goal is to respond in a timely manner to where the individual is experiencing the crisis or meet the individual at a designated location such as the local hospital.

January 1 – June 30, 2014

Total Contacts - 6,603
Total Face-to-Face Responses - 1,744
Total Face-to-Face in Conjunction with Law Enforcement – 240

Co-Occurring Treatment for Mississippi Adolescents

The Mississippi Department of Mental Health (DMH) is improving assessment and treatment services for adolescents with co-occurring substance abuse and mental health disorders through the use of a \$3.8 million, four-year grant from the Substance Abuse and Mental Health Services Administration.

The Mississippi State Adolescent Treatment Enhancement and Dissemination (MS SYT-ED) project is strengthening the State's systems to serve adolescents, ages 12 – 18, with co-occurring substance use and mental health disorders with two learning sites in Mississippi for evidence-based treatment for adolescents. The two



learning sites, Pine Belt Region 12 and Communicate Region 2, are developing a blueprint for policies, procedures, and financing structures that can be used to widen the use of evidence-based substance abuse treatment practices in Mississippi. The two learning sites are also identifying barriers to access and treatment, and testing solutions that can be applied throughout the state for adolescents and their families.

Statewide Strategic Plan for Alzheimer's Disease

The Mississippi State Strategic Plan to address Alzheimer's Irritabil Sundowning Disease and Related Dementias is a collaborative project led by the Department of Mental Health, Division of Alzhei-ndowning mer's; the Alzheimer's Association Mississippi Chapter; and The MIND Center at the University of Mississippi Medical Center; in partnership with stakeholders from across the state including the Department of Human Services. Division of Aging and Adult Services; and the Department of Health, Office of Preventive Services; and other organizational stake- vathy holder industries and occupations including long term care, ritabilty hospice, clinical research, social work, nursing, public safety and pharmacy. The plan was developed in recognition of the



enormous social, emotional, and economic impact of Alzheimer's and the need to have a strategic plan to address the needs of individuals and families impacted by the disease in Mississippi. The Mississippi plan represents a major step forward in bringing together advocates, caregivers, and professionals from healthcare, education, and social services to identify ways to more effectively address current and future needs related to Alzheimer's disease. The plan identifies five goals, each with accompanying objectives and strategic priorities.

Certified Peer Support Specialists

Mississippi's Certified Peer Support Specialist (CPSS) Trainers conducted three Certified Peer Support Specialist Trainings in FY14. The CPSS Training is an intensive 34 hour course followed by a written exam. The CPSS trainings were attended by 62 individuals who self identify as a family member or an individual who received or is currently receiving mental health services. Upon completion of the training, successfully passing the CPSS examinations, and obtaining employment by a DMH certified provider, participants become Certified Peer Support Specialists. The CPSS Program provides acknowledgment that the peer has met a set of requirements necessary to provide support to individuals with mental health. substance use, intellectual and developmental disabilities, and/or family members. The training and certification process prepares CPSSs to promote hope, personal responsibility, empowerment, education, and self-determination in the communities



in which they serve. Under the general supervision of a mental health professional, a CPSS may perform a wide range of peer support services. CPSSs are first degree family members and/or people living in recovery with mental illness, substance use, and intellectual and developmental disabilities who provide support to others who can benefit from their lived experiences.

Project XPand

DMH and Weems Community Mental Health Center recently received a four-year System of Care grant from the Substance Abuse and Mental Health Services Administration. Project XPand will serve approximately 300 youth and young adults, ages 14-21, with serious emotional disturbance who are transitioning from child mental health services to adult mental health services to prepare them for independent living. Weems Community Mental Health will utilize their current and successful NFusionX model to expand the initiative to the additional counties in their region. In January 2014, a NFusion XPand site was opened in Newton County. As of June 30, there were 34 youth and young adults enrolled at the site. A second NFusion XPand site will open in Neshoba County in November 2014. For the past five years, NFusion has offered Mississippi's youth who are managing their mental health the services and supports they need to thrive at home, at school, and in the community. Research has shown that more than one in four youth experience a traumatic event by the age of 16. Traumatic events range from a one-time incident such as the death of a loved one to exposure to ongoing experiences such as bullying, child abuse, violence, or economic hardships within families.

Certification of Providers

In addition to the provision of services through the public mental system, DMH is responsible for the supervision, coordination and establishment of standards for the operations and activities of the public mental health system. Through the Bureau of Quality Management, Operations and Standards, DMH develops standards of care for all certified providers; approves community-based agencies to provide mental health, intellectual/developmental disabilities and substance abuse services throughout the state; certifies the provision of mental health, intellectual/developmental disabilities and substance abuse services; assesses provider serious incidents; and provides leadership to the Office of Consumer Support.

DMH Certified Providers	105
New or Additional Service Certifications	42
On-site Monitoring Visits Conducted	95

Office of Consumer Support

The Office of Consumer Support (OCS) serves as the point of contact for DMH for information/referral and for expressing grievances and concerns. In FY 14, OCS received just over 4,500 documented calls directly through the DMH Helpline and National Suicide Prevention Lifeline. OCS continues to contract with the National Suicide Prevention Lifeline as a network provider in Mississippi for crisis intervention, suicide prevention, and information/referral. Also in FY 13, OCS responded to and assisted with the resolution of approximately 250 grievances related to the experiences of individuals receiving or seeking services.

The Bureau of Alcohol and Drug Services maintains a statewide comprehensive system of substance use services of prevention, treatment and rehabilitation and promotes quality care, costeffective services and ensures the health and welfare of individuals through the reduction of substance use.

FY 2014 Services

Services Provided	Number Served FY 2014			
Community-based adult primary residential services	2,536			
Community-based adolescent primary residential services	231			
Inmates at the MS Department of Corrections	945			
Community-based adult transitional residential services	174			
Community-based general outpatient services	3,947			
Community-based adult intensive outpatient services	207			
Community-based recovery supports	437			
Adult co-occurring services	7,951			
Vocational rehabilitation services for transitional treatment services	829			
DUI offenders admitted to and completed treatment	230			

Funding for Substance Abuse Services in Mississippi

Funding Source	Funding Amount
Federal Substance Abuse Block Grant	\$13,399,170
State 3% Tax on Liquor and Wine	\$6,442,912
General Fund	\$412,939

Four Service Delivery Populations

- Intellectual and Developmental Disabilities
- Mental Illness
- Alcohol and Drug Services
- Alzheimer's Disease and Other Dementia

Estimated Prevalence of Need

2014 estimates of number of people needing services in MS

Intellectual and Developmental Disabilities	.43,300
Mental Health	165,000
Alcohol and Drug Use	186,000
Alzheimer's Disease and Other Dementia	53,000

The **state behavioral health programs** are administered by the Department of Mental Health. These programs offer residential and/or community services for mental health, substance use, and Alzheimer's disease and other dementia. The programs are administered by the Bureau of Mental Health.

East Mississippi State Hospital

Charles Carlisle, Director P.O. Box 4128 West Station Meridian, MS 39304-4128 Phone: 601-482-6186 www.emsh.state.ms.us

Mississippi State Hospital

James G. Chastain, Director P.O. Box 157-A Whitfield, MS 39193 Phone: 601-351-8000 www.msh.state.ms.us

North Mississippi State Hospital

Paul A. Callens, Ph.D., Director 1937 Briar Ridge Rd. Tupelo, MS 38804 Phone: 662-690-4200 www.nmsh.state.ms.us

South Mississippi State Hospital

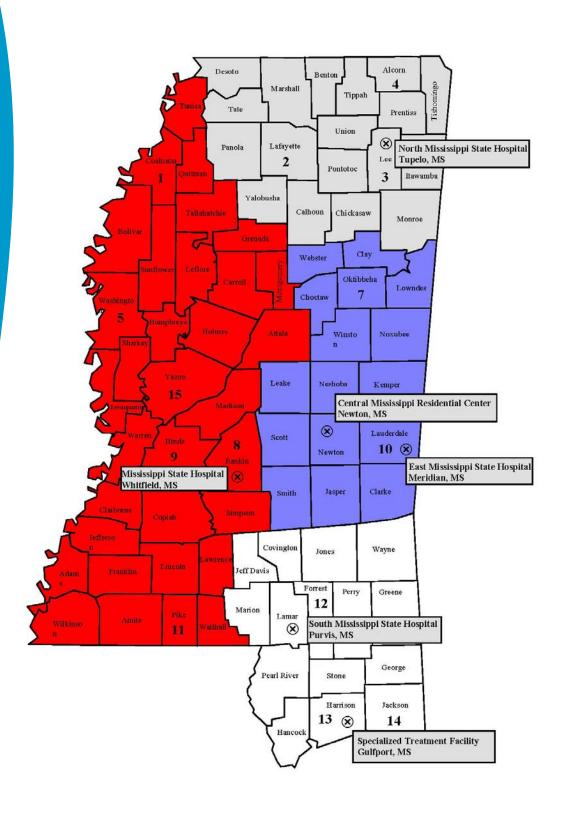
Clint Ashley, Director 823 Highway 589 Purvis, MS 39475 Phone: 601-794-0100 www.smsh.state.ms.us

Central Mississippi Residential Center

Debbie Ferguson, Dr.PH, Director P.O. Box 470 Newton, MS 39345 Phone: 601-683-4200 www.cmrc.state.ms.us

Specialized Treatment Facility

Stacy Miller, Director 14426 James Bond Road Gulfport, MS 39503 Phone: 228-328-6000 www.stf.state.ms.us



Mississippi State Hospital is located in Whitfield and provides residential services for mental health, substance abuse, and Alzheimer's disease and other dementia. MSH is Joint Commission accredited.

Individuals Served at Mississippi State Hospital in FY 2014

	Active Beds	Number Served			
Acute Psychiatric	154	1,174			
Continued Treatment Services	97	119			
Acute Medical Geriatric	29	65			
Medical Surgical Hospital	21	163			
Oak Circle Center for Adolescents	60	357			
Forensics	35	64			
Chemical Dependency	80	878			
Nursing Home Services					
Jaquith Nursing Home	379	421			

East Mississippi State Hospital is located in Meridian and provides residential and/or community services for mental health, substance abuse, and Alzheimer's disease and other dementia.

Individuals Served at East MS State Hospital in FY 2014

	Active Beds	Number Served			
Acute Psychiatric	120	694			
Adolescent Psychiatric	25	95			
Adolescent Chemical Dependency	25	93			
Adult Chemical Dependency	25	323			
Medical Unit	6	29			
Nu	rsing Home Serv	ices			
R.P. White Nursing Home	105	115			
J.P. Champion Nursing Home	105	119			

North Mississippi State Hospital is located in Tupelo and provides acute inpatient services for adult men and women with serious mental illness.

Individuals Served at North MS State Hospital in FY 2014

	Active Beds	Number Served		
Acute Psychiatric	50	520		

South Mississippi State Hospital in Purvis and provides acute inpatient services for adult men and women with serious mental illness.

Individuals Served at South MS State Hospital in FY 2014

	Active Beds	Number Served		
Acute Psychiatric	50	632		

Central Mississippi Residential Center is located in Newton and provides behavioral health services in a community setting, minimizing the need for hospitalization.

Individuals Served at Central MS Residential Center in FY 2014

	Active Beds	Number Served		
Supported and Supervised Living	68	99		

^{*}CMRC also operates the Newton Crisis Stabilization Unit (see page 18) and Footprints Day Program (see page 22).

The Specialized Treatment Facility is an adolescent behavioral health residential treatment program. Residents are between 13-18 years of age who have been civilly committed or transferred within the DMH. Priority placements are given to adolescents who have come into contact with the legal system.

Individuals Served at Specialized Treatment Facility in FY 2014

	Active Beds	Number Served
Psychiatric Residential	48	142

Behavioral Health Programs

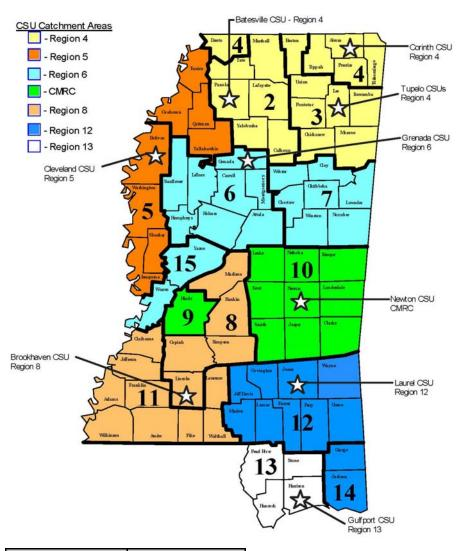
COUNTIES	MSH	EMSH	NMSH	SMSH	STF	CMRC
Adams	80	1	0	1	11	0
Alcorn	3	0	29	0	2	0
Amite	30	0	0	0	0	0
Attala	18	0	0	0	1	0
Benton	1	0	3	0	0	0
Bolivar	18	0	0	0	0	0
Calhoun	6	0	18	0	0	0
Carrol	6	0	0	0	2	0
Chickasaw	20	1	38	0	0	0
Choctaw	0	13	0	0	0	1
Claiborne	14	0	0	0	0	0
Clarke	4	10	0	0	0	1
Clay	5	8	3	0	1	0
Coahoma	40	0	0	0	0	0
Copiah	53	0	0	0	3	0
Covington	1	0	0	24	0	0
DeSoto	71	0	65	0	11	0
Forrest	32	1	0	93	5	0
Franklin	3	0	0	0	1	0
George	2	2	0	20	0	0
Greene	2	0	0	10	1	1
Grenada	17	0	2	0	0	3
Hancock	7	0	0	21	3	0
Harrison	52	1	0	151	39	1
Hinds	422	13	0	0	4	20
Holmes	32	0	0	0	1	0
Humphreys	40	0	1	0	1	0
Issaquena	1	0	0	0	0	0
Itawamba	9	0	14	0	0	0
Jackson	12	1	0	90	5	1
Jasper	6	17	0	0	2	5
Jefferson	19	0	0	0	1	1
Jefferson Davis	7	0	0	19	1	0
Jones	10	1	0	39	12	2
Kemper	1	4	0	0	0	4
Lafayette	8	0	38	0	1	1
Lamar	11	1	0	38	0	0
Lauderdale	11	108	0	0	0	13
Lawrence	32	0	0	0	0	0
Leake	2	38	0	0	0	3
Lee	6	0	65	0	3	2
Leflore	69	0	2	0	0	0
Lincoln	48	0	0	0	1	0
Lowndes	12	29	2	0	0	0
Madison	49	0	0	0	0	3
Marion	6	0	0	33	2	1
Marshall	2	0	32	0	1	0
Monroe	4	1	15	0	0	0

Behavioral Health Programs

Montgomery 8 0 1 0 0 1 Neshoba 1 15 0 1 1 7 Newton 4 33 0 0 0 23 Noxubee 1 33 0 0 0 0 Panola 29 0 47 0 0 0 Pearl River 24 0 0 12 0 0 Petry 1 0 0 12 0 0 Pike 83 0 0 4 2 1 Pontotoc 5 0 17 0 0 0 Prentiss 0 0 19 0 1 0 Quitman 10 82 0 0 0 0 Sharkey 3 0 0 0 0 0 Simpson 72 5 0 0 0	COUNTIES	MSH	EMSH	NMSH	SMSH	STF	CMRC
Newton 4 33 0 0 0 23 Noxubee 1 33 0 0 0 0 Oktibbeha 9 25 0 0 0 0 Panola 29 0 47 0 0 0 Pearl River 24 0 0 13 3 0 Petry 1 0 0 12 0 0 Pike 83 0 0 4 2 1 Pontotoc 5 0 17 0 0 0 Prentiss 0 0 19 0 1 0 Quitman 10 0 2 0 0 0 Rankin 292 1 0 0 8 11 Scott 10 82 0 0 0 0 Sharkey 3 0 0 0 0	Montgomery	8	0	1	0	0	1
Noxubee 1 33 0 0 0 0 Oktibbeha 9 25 0 0 0 0 Panola 29 0 47 0 0 0 Pearl River 24 0 0 13 3 0 Perry 1 0 0 12 0 0 Pike 83 0 0 4 2 1 Pontotoc 5 0 17 0 0 0 Prentiss 0 0 19 0 1 0 Quitman 10 0 2 0 0 0 Rankin 292 1 0 0 8 11 Scott 10 82 0 0 0 0 Sharkey 3 0 0 0 0 2 Stone 0 0 0 0 0	Neshoba	1	15	0	1	1	7
Oktibbeha 9 25 0 0 0 0 Panola 29 0 47 0 0 0 Pearl River 24 0 0 13 3 0 Perry 1 0 0 12 0 0 Pike 83 0 0 4 2 1 Pontotoc 5 0 17 0 0 0 Prentiss 0 0 19 0 1 0 Quitman 10 0 2 0 0 0 Rankin 292 1 0 0 8 11 Scott 10 82 0 0 0 6 Sharkey 3 0 0 0 0 0 Simpson 72 5 0 0 1 0 Stone 0 0 0 1 0 </th <th>Newton</th> <th>4</th> <th>33</th> <th>0</th> <th>0</th> <th>0</th> <th>23</th>	Newton	4	33	0	0	0	23
Panola 29 0 47 0 0 0 Pearl River 24 0 0 13 3 0 Perry 1 0 0 12 0 0 Pike 83 0 0 4 2 1 Pontotoc 5 0 17 0 0 0 Prentiss 0 0 19 0 1 0 Quitman 10 0 2 0 0 0 Rankin 292 1 0 0 8 11 Scott 10 82 0 0 0 6 Sharkey 3 0 0 0 0 0 Simpson 72 5 0 0 1 0 Stone 0 0 0 1 0 Sunflower 30 0 0 0 1	Noxubee	1	33	0	0	0	0
Pearl River 24 0 0 13 3 0 Perry 1 0 0 12 0 0 Pike 83 0 0 4 2 1 Pontotoc 5 0 17 0 0 0 Prentiss 0 0 19 0 1 0 Quitman 10 0 2 0 0 0 Rankin 292 1 0 0 8 11 Scott 10 82 0 0 0 6 Sharkey 3 0 0 0 0 0 Simpson 72 5 0 0 1 0 Smith 7 31 0 0 0 2 Stone 0 0 0 1 0 Tallahatchie 20 0 17 0 0 0	Oktibbeha	9	25	0	0	0	0
Perry 1 0 0 12 0 0 Pike 83 0 0 4 2 1 Pontotoc 5 0 17 0 0 0 Prentiss 0 0 19 0 1 0 Quitman 10 0 2 0 0 0 Rankin 292 1 0 0 8 11 Scott 10 82 0 0 0 6 Sharkey 3 0 0 0 0 0 Simpson 72 5 0 0 1 0 Smith 7 31 0 0 0 2 Stone 0 0 7 0 0 Sunflower 30 0 0 0 1 Tallahatchie 20 0 17 0 0 0	Panola	29	0	47	0	0	0
Pike 83 0 0 4 2 1 Pontotoc 5 0 17 0 0 0 Prentiss 0 0 19 0 1 0 Quitman 10 0 2 0 0 0 Rankin 292 1 0 0 8 11 Scott 10 82 0 0 0 6 Sharkey 3 0 0 0 0 0 Simpson 72 5 0 0 1 0 Smith 7 31 0 0 0 2 Stone 0 0 7 0 0 Sunflower 30 0 0 0 1 Tate 10 0 17 0 0 0 Tippah 1 0 13 0 0 0 Tu	Pearl River	24	0	0	13	3	0
Pontotoc 5 0 17 0 0 0 Prentiss 0 0 19 0 1 0 Quitman 10 0 2 0 0 0 Rankin 292 1 0 0 8 11 Scott 10 82 0 0 0 6 Sharkey 3 0 0 0 0 0 Simpson 72 5 0 0 1 0 Smith 7 31 0 0 0 2 Stone 0 0 7 0 0 Sunflower 30 0 0 0 1 Tallahatchie 20 0 17 0 0 Tippah 1 0 14 0 0 0 Tishomingo 1 0 13 0 0 0 Walthal	Perry	1	0	0	12	0	0
Prentiss 0 0 19 0 1 0 Quitman 10 0 2 0 0 0 Rankin 292 1 0 0 8 11 Scott 10 82 0 0 0 6 Sharkey 3 0 0 0 0 0 Simpson 72 5 0 0 1 0 Smith 7 31 0 0 0 2 Stone 0 0 0 7 0 0 Sunflower 30 0 0 0 1 0 Tate 10 17 0 0 0 Tishomingo 1 0 13 0 0 0 Tunica 3 0 0 0 0 0 Walthall 27 0 0 2 3 1	Pike	83	0	0	4	2	1
Quitman 10 0 2 0 0 0 Rankin 292 1 0 0 8 11 Scott 10 82 0 0 0 6 Sharkey 3 0 0 0 0 0 Simpson 72 5 0 0 1 0 Smith 7 31 0 0 0 2 Stone 0 0 0 7 0 0 Sunflower 30 0 0 0 1 0 Sunflower 30 0 0 0 1 0 Tate 10 0 17 0 0 0 Tippah 1 0 13 0 0 0 Tunica 3 0 0 0 0 Walthall 27 0 0 2 3 1	Pontotoc	5	0	17	0	0	0
Rankin 292 1 0 0 8 11 Scott 10 82 0 0 0 6 Sharkey 3 0 0 0 0 0 Simpson 72 5 0 0 1 0 Smith 7 31 0 0 0 2 Stone 0 0 0 7 0 0 Sunflower 30 0 0 0 0 1 Tallahatchie 20 0 0 0 1 0 Tate 10 0 17 0 0 0 Tishomingo 1 0 14 0 0 0 Tunica 3 0 0 0 0 0 Walthall 27 0 0 2 3 1 Washington 46 0 3 0 0	Prentiss	0	0	19	0	1	0
Scott 10 82 0 0 0 6 Sharkey 3 0 0 0 0 0 Simpson 72 5 0 0 1 0 Smith 7 31 0 0 0 2 Stone 0 0 0 7 0 0 Sunflower 30 0 0 0 0 1 Tallahatchie 20 0 0 0 1 0 Tate 10 0 17 0 0 0 Tippah 1 0 13 0 0 0 Tunica 3 0 0 0 0 0 Walthall 27 0 0 2 3 1 Washington 46 0 3 0 0 0 Wayne 10 4 0 54 0	Quitman	10	0	2	0	0	0
Sharkey 3 0 0 0 0 0 Simpson 72 5 0 0 1 0 Smith 7 31 0 0 0 2 Stone 0 0 0 7 0 0 Sunflower 30 0 0 0 0 1 Tallahatchie 20 0 0 0 1 0 Tate 10 0 17 0 0 0 Tishomingo 1 0 13 0 0 0 Tunica 3 0 0 0 0 0 Walthall 27 0 0 2 3 1 Washington 46 0 3 0 0 0 Wayne 10 4 0 54 0 0 Wilkinson 27 0 0 0 0	Rankin	292	1	0	0	8	11
Simpson 72 5 0 0 1 0 Smith 7 31 0 0 0 2 Stone 0 0 0 7 0 0 Sunflower 30 0 0 0 0 1 Tallahatchie 20 0 0 0 1 0 Tate 10 0 17 0 0 0 Tippah 1 0 14 0 0 0 Tunica 3 0 0 0 0 0 Union 0 0 3 0 1 0 Walthall 27 0 0 2 3 1 Warren 48 0 0 0 4 3 Wayne 10 4 0 54 0 0 Wilkinson 27 0 0 0 0 <th< th=""><th>Scott</th><th>10</th><th>82</th><th>0</th><th>0</th><th>0</th><th>6</th></th<>	Scott	10	82	0	0	0	6
Smith 7 31 0 0 0 2 Stone 0 0 0 7 0 0 Sunflower 30 0 0 0 0 1 Tallahatchie 20 0 0 0 1 0 Tate 10 0 17 0 0 0 Tippah 1 0 14 0 0 0 Tishomingo 1 0 13 0 0 0 Tunica 3 0 0 0 0 Walthall 27 0 0 2 3 1 Warren 48 0 0 0 4 3 Wayne 10 4 0 54 0 0 Webster 1 7 0 0 0 0 Wilkinson 27 0 0 0 0 0 </th <th>Sharkey</th> <th>3</th> <th>0</th> <th>0</th> <th>0</th> <th>0</th> <th>0</th>	Sharkey	3	0	0	0	0	0
Stone 0 0 0 7 0 0 Sunflower 30 0 0 0 0 1 Tallahatchie 20 0 0 0 1 0 Tate 10 0 17 0 0 0 Tippah 1 0 14 0 0 0 Tishomingo 1 0 13 0 0 0 Tunica 3 0 0 0 0 0 Union 0 0 3 0 1 0 Walthall 27 0 0 2 3 1 Warren 48 0 0 0 4 3 Wayne 10 4 0 54 0 0 Webster 1 7 0 0 0 0 Wilkinson 27 0 0 0 0	Simpson	72	5	0	0	1	0
Sunflower 30 0 0 0 0 1 Tallahatchie 20 0 0 0 1 0 Tate 10 0 17 0 0 0 Tippah 1 0 14 0 0 0 Tishomingo 1 0 13 0 0 0 Union 0 0 3 0 1 0 Walthall 27 0 0 2 3 1 Warren 48 0 0 0 4 3 Wayne 10 4 0 54 0 0 Webster 1 7 0 0 0 0 Winston 4 18 0 0 0 0	Smith	7	31	0	0	0	2
Tallahatchie 20 0 0 0 1 0 Tate 10 0 17 0 0 0 Tippah 1 0 14 0 0 0 Tishomingo 1 0 13 0 0 0 Tunica 3 0 0 0 0 0 Union 0 0 3 0 1 0 Walthall 27 0 0 2 3 1 Warren 48 0 0 0 4 3 Washington 46 0 3 0 0 0 Webster 1 7 0 0 0 0 Wilkinson 27 0 0 0 0 0 Winston 4 18 0 0 0 0	Stone	0	0	0	7	0	0
Tate 10 0 17 0 0 0 Tippah 1 0 14 0 0 0 Tishomingo 1 0 13 0 0 0 Tunica 3 0 0 0 0 0 Union 0 0 3 0 1 0 Walthall 27 0 0 2 3 1 Warren 48 0 0 0 4 3 Washington 46 0 3 0 0 0 Wayne 10 4 0 54 0 0 Webster 1 7 0 0 0 0 Wilkinson 27 0 0 0 0 0 Winston 4 18 0 0 0 0	Sunflower	30	0	0	0	0	1
Tippah 1 0 14 0 0 0 Tishomingo 1 0 13 0 0 0 Tunica 3 0 0 0 0 0 Union 0 0 3 0 1 0 Walthall 27 0 0 2 3 1 Warren 48 0 0 0 4 3 Washington 46 0 3 0 0 0 Wayne 10 4 0 54 0 0 Webster 1 7 0 0 0 0 Wilkinson 27 0 0 0 0 0 Winston 4 18 0 0 0 0	Tallahatchie	20	0	0	0	1	0
Tishomingo 1 0 13 0 0 0 Tunica 3 0 0 0 0 0 Union 0 0 3 0 1 0 Walthall 27 0 0 2 3 1 Warren 48 0 0 0 4 3 Washington 46 0 3 0 0 0 Wayne 10 4 0 54 0 0 Webster 1 7 0 0 0 0 Wilkinson 27 0 0 0 0 0 Winston 4 18 0 0 0 0	Tate	10	0	17	0	0	0
Tunica 3 0 0 0 0 0 Union 0 0 3 0 1 0 Walthall 27 0 0 2 3 1 Warren 48 0 0 0 4 3 Washington 46 0 3 0 0 0 Wayne 10 4 0 54 0 0 Webster 1 7 0 0 0 0 Wilkinson 27 0 0 0 0 0 Winston 4 18 0 0 0 0	Tippah	1	0	14	0	0	0
Union 0 0 3 0 1 0 Walthall 27 0 0 2 3 1 Warren 48 0 0 0 4 3 Washington 46 0 3 0 0 0 Wayne 10 4 0 54 0 0 Webster 1 7 0 0 0 0 Wilkinson 27 0 0 0 0 0 Winston 4 18 0 0 0 0	Tishomingo	1	0	13	0	0	0
Walthall 27 0 0 2 3 1 Warren 48 0 0 0 4 3 Washington 46 0 3 0 0 0 Wayne 10 4 0 54 0 0 Webster 1 7 0 0 0 0 Wilkinson 27 0 0 0 0 0 Winston 4 18 0 0 0 0	Tunica	3	0	0	0	0	0
Warren 48 0 0 0 4 3 Washington 46 0 3 0 0 0 Wayne 10 4 0 54 0 0 Webster 1 7 0 0 0 0 Wilkinson 27 0 0 0 0 0 Winston 4 18 0 0 0 0	Union	0	0	3	0	1	0
Washington 46 0 3 0 0 0 Wayne 10 4 0 54 0 0 Webster 1 7 0 0 0 0 Wilkinson 27 0 0 0 0 0 Winston 4 18 0 0 0 0	Walthall	27	0	0	2	3	1
Wayne 10 4 0 54 0 0 Webster 1 7 0 0 0 0 Wilkinson 27 0 0 0 0 0 Winston 4 18 0 0 0 0	Warren	48	0	0	0	4	3
Webster 1 7 0 0 0 0 Wilkinson 27 0 0 0 0 0 Winston 4 18 0 0 0 0	Washington	46	0	3	0	0	0
Wilkinson 27 0 0 0 0 0 Winston 4 18 0 0 0 0	Wayne	10	4	0	54	0	0
Winston 4 18 0 0 0 0	Webster	1	7	0	0	0	0
	Wilkinson	27	0	0	0	0	0
	Winston	4	18	0	0	0	0
Yalobusha 2 0 10 0 0 0	Yalobusha	2	0	10	0	0	0
Yazoo 19 0 0 0 1	Yazoo	19	0	0	0	0	1

Crisis Stabilization Units

Crisis Stabilization Units (CSUs) offer time-limited residential treatment services designed to serve adults with severe mental health episodes that if not addressed would likely result in the need for inpatient care. The community-based service setting provides intensive mental health assessment and treatment. Follow-up outreach and aftercare services are provided as an adjunct to this service.



CSUs	Total Served
Batesville CSU	365
Brookhaven CSU	385
Cleveland CSU	314
Corinth CSU	551
Grenada CSU	411
Gulfport CSU	448
Laurel CSU	430
Newton CSU	668
Tupelo CSU	435
Total	4,007

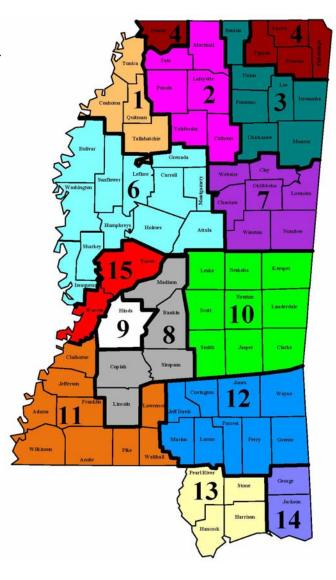
Total Voluntary	2,174	
Total Involuntary	1,833	
Diversion Rate	87.34%	

Community Mental Health Centers

Regional Community Mental Health Centers (CMHCs) operate under the authority of regional commissions appointed by county boards of supervisors comprising their respective service areas. The 14 CMHCs make available a range of community-based mental health services, as well as substance use and intellectual and developmental disabilities services to all 82 counties.

DMH is responsible for monitoring and certifying, assisting the CMHCs. The CMHCs the primary are service providers with whom DMH contracts to provide community-based services.

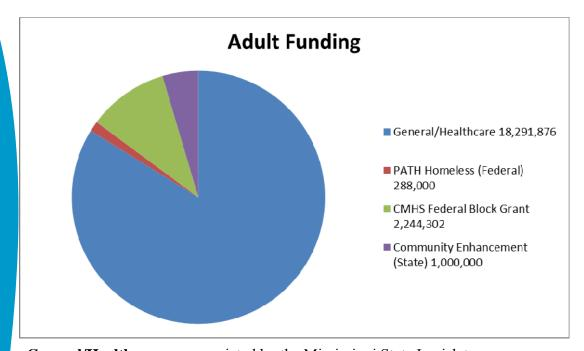
In FY14, the 14 CMHCs provided services to 57,797 adults and 34,194 children/youth in Mississippi.



Total individuals served: 91,991 (unduplicated)

- Psychiatric Diagnostic Evaluation
- Evaluation and Medication Management
- Psychotherapy
- Medication Administration
- Assessment
- Treatment Plan Review
- Individual Therapy
- Nursing Assessment
- Family Therapy
- Group Therapy
- Multi-Family Therapy
- Psychological Evaluation
- Targeted Case Management

- Assertive Community Treatment
- Psychosocial Rehabilitation
- Psychosocial Rehabilitation (Senior)
- Day Treatment
- Day Support
- Acute Partial Hospitalization
- Crisis Response
- Crisis Residential
- Community Support Services
- Peer Support
- Wraparound Facilitation
- Intensive Outpatient Psychiatric



General/Healthcare - appropriated by the Mississippi State Legislature.

PATH Homeless - Projects for Assistance in Transition from Homelessness federal grant program administered by the Center for Mental Health Services.

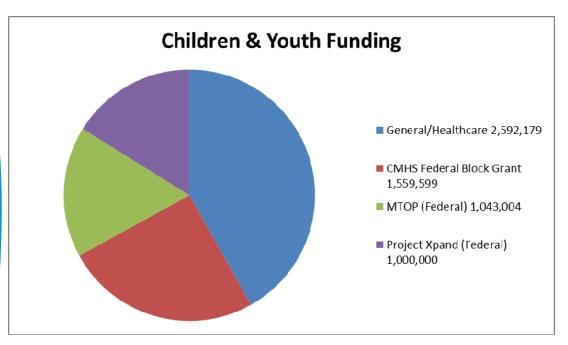
CMHS Federal Block Grant - Community Mental Health Services Block Grant mandated by the U.S. Congress.

Community Enhancement - appropriated by the Mississippi State Legislature for the purpose of expanding community-based services.

DMH's Division of Adult Services offers **grant funds** to community providers for some of the following services:

- Purchase of Services
- Personal Outcome Measures
- Intensive Case Management
- NAMI
- Drop In Centers
- Mobile Crisis Teams
- Supported Employment
- Crisis Stabilization Units
- Programs of Assertive Community Treatment
- Supervised/Supported Housing
- Community Support Services
- Physician Services
- AMAP Teams





General/Healthcare - appropriated by the Mississippi State Legislature. **CMHS Federal Block Grant** - Community Mental Health Services Block Grant mandated by the U.S. Congress.

MTOP - Mississippi Transitional Outreach Program federal grant funding.

Xpand - Project XPand federal grant funding.

DMH's Division of Children & Youth Services offers **grant funds** to community providers to provide the following services:

- Crisis Intervention Services
- MAP Teams
- Juvenile Outreach Programs
- Training for Evidence-based Practices
- Prevention/Early Intervention
- Therapeutic Foster Care
- Wraparound Facilitation
- Family Education/Support
- Project Xpand
- Mississippi Transitional Outreach Program





DMH is responsible for counseling, education and training for family members, caregivers and service providers. The Division of Alzheimer's Disease and Other Dementia employs Masters level trainers and has field offices located in Oxford, Magee, Long Beach and the Central Office in Jackson. According to the Alzheimer's Association, an estimated 53,000 Mississippians are diagnosed with Alzheimer's disease.

Adult Day Services

Footprints in Newton (operated by Central Mississippi Residential Center):

23 families

Garden Park: 22 families Memory Makers: 31 families First Friends: 14 families

Virtual Dementia Tour

Total Venues: 25

Total Participants: 1,014

Understanding Dementia in Individuals with IDD

Total Venues: 3

Total Participants: 225

Health Fairs/Senior Fairs

Total Venues: 28

Total Participants: 6,655

Additional Trainings

Total Venues: 40

Total Participants: 1,686

Suicide Prevention in the Elderly

Total Presentations: 50 Total Participants: 2,970

Silver Alert

Total Presentations: 52 Total Participants: 3,065

13^h Annual Conference on Alzheimer's Disease and Psychiatric Disorders in the Elderly

Total Vendors: 50 Total Participants: 468

Technical Assistance to Respite Day Programs

Number of Programs assisted: 9

Paint it Purple! Alzheimer's Awareness Events: 60 statewide

Community Outreach Activities not otherwise reflected: 46



DMH is responsible for the development and implementation of services to meet the needs of **individuals with intellectual and developmental disabilities**. This public service delivery system is comprised of five state-operated comprehensive programs, a state-operated program for youth who require specialized treatment, 14 regional community mental health/IDD centers and other non-profit community agencies/organizations that provide community services. Community and residential services are offered.

Boswell Regional Center

Steven Allen, Director P.O. Box 128 Magee, MS 39111 Phone: 601-867-5000 www.brc.state.ms.us

Ellisville State School

Renee Brett, Director 1101 Highway 11 South Ellisville, MS 39437-4444 Phone: 601-477-9384 www.ess.state.ms.us

Hudspeth Regional Center

Mike Harris, Director P.O. Box 127-B Whitfield, MS 39193 Phone: 601-664-6000 www.hrc.state.ms.us

North Mississippi Regional Center

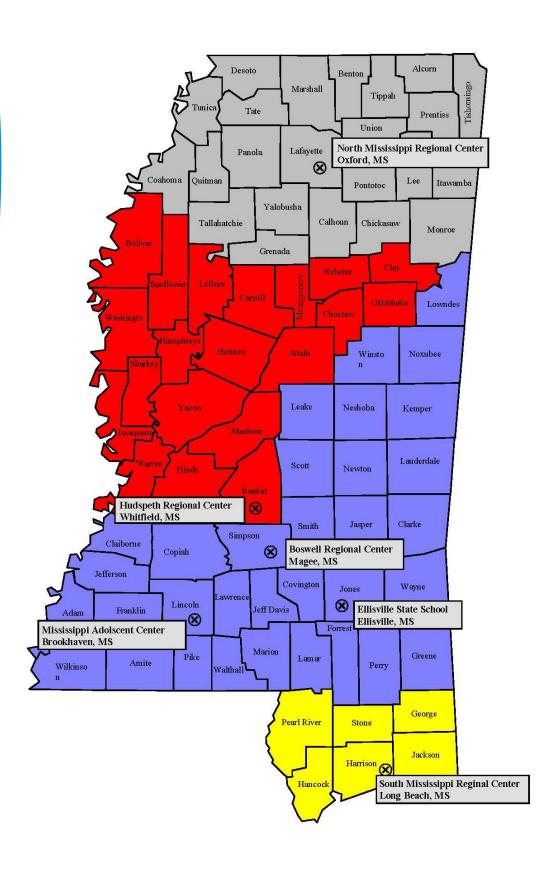
Edie Hayles, Director 967 Regional Center Drive Oxford, MS 38655 Phone: 662-234-1476 www.nmrc.state.ms.us

South Mississippi Regional Center

Dorothy McEwen, Director 1170 W. Railroad St. Long Beach, MS 39560-4199 Phone: 228-868-2923 www.smrc.state.ms.us

Mississippi Adolescent Center

William Gates, Director 760 Brookman Dr. Extension Brookhaven, MS 39601 Phone: 601-823-5700 www.mac.dmh.ms.gov



^{*} Boswell Regional Center provides specialized treatment statewide.

Ellisville State School, located in Ellisville, provides services through residential and community programs to children and adults with intellectual and developmental disabilities.

Individuals Served Ellisville State School in FY 2014

Residential Services	
Campus Residential	369
ICF/IID Community Homes	152
Supervised Living	44
Supported Living	20
Day Programs	
Prevocational Services	119
Day Services Adult	29
Work Activity	23
Supported Employment	25
Campus Employment	121
Campus School	28
Other Support Services	
Behavior Support	10
Home/Community Support	32
In Home Nursing Respite	5
Case Management	74
Diagnostic Services	319
Early Intervention	194
ID/DD Waiver Services	
Total # Receiving Waiver Services	457

Transitions to the Community	
*ICF/IID (Regional Programs) to ICF/IID Community Homes	11
**ICF/IID to the community	26

^{*}Transitions from ICF/IID (Regional Programs) to ICF/IID Community Homes are individuals that transition from ICF/IID on campus to 10-Bed ICF/IID Community Homes.

^{**}Transition from ICF/IID (both campus and 10-bed ICF/IID) are individuals that transition to homes in the community (either home with family or supervised living programs). This also includes all DMH certified supervised living programs.

North MS Regional Center, located in Oxford, provides individuals with intellectual and developmental disabilities a comprehensive array of services.

Individuals Served North MS Regional Center in FY 2014

Residential Services	
Campus Residential	299
ICF/IID Community Homes	203
Supervised Living	48
Supported Living	11
Day Programs	
Prevocational Services	148
Day Services Adult	17
Work Activity	72
Community Employment	47
Campus Employment	87
Campus School	11
Other Support Services	
Behavior Support	17
Home/Community Support	63
In Home Nursing Respite	10
Case Management	13
Diagnostic Services	308
Assistive Technology	1697
Early Intervention	143
ID/DD Waiver Services	
Total # Receiving Waiver Services	407

Transitions to the Community	
*ICF/IID (Regional Programs) to ICF/IID Community Homes	10
**ICF/IID to the community	8

^{*}Transitions from ICF/IID (Regional Programs) to ICF/IID Community Homes are individuals that transition from ICF/IID on campus to 10-Bed ICF/IID Community Homes.

^{**}Transition from ICF/IID (both campus and 10-bed ICF/IID) are individuals that transition to homes in the community (either home with family or supervised living programs). This also includes all DMH certified supervised living programs.

South MS Regional Center, located in Long Beach, provides individuals with intellectual and developmental disabilities a comprehensive array of services.

Individuals Served South MS Regional Center in FY 2014

Residential Services	
Campus Residential	158
ICF/IID Community Homes	85
Supervised Living	12
Supported Living	12
Day Programs	
Prevocational Services	3
Day Services Adult	2
Work Activity	35
Supported Employment	16
Campus Employment & ICF/IID Work Program	67
Other Support Services	
Behavior Support	10
Case Management	59
Diagnostic Services	336
Assistive Technology	85
ID/DD Waiver Services	
Total # Receiving Waiver Services	385

Transitions to the Community	
*ICF/IID (Regional Programs) to ICF/IID Community Homes	6
**ICF/IID to the community	2

^{*}Transitions from ICF/IID (Regional Programs) to ICF/IID Community Homes are individuals that transition from ICF/IID on campus to 10-Bed ICF/IID Community Homes.

^{**}Transition from ICF/IID (both campus and 10-bed ICF/IID) are individuals that transition to homes in the community (either home with family or supervised living programs). This also includes all DMH certified supervised living programs.

Hudspeth Regional Center, located in Whitfield, provides individuals with intellectual and developmental disabilities a comprehensive array of services.

Individuals Served Hudspeth Regional Center in FY 2014

Residential Services	
Campus Residential	280
ICF/IID Community Homes	118
Supervised Living	57
Supported Living	33
Day Programs	
Prevocational Services	66
Work Activity and ICF/IID Work Program	203
Supported Employment	48
Campus Employment	72
Campus School	28
Other Support Services	
Behavior Support	22
Home/Community Support	67
In Home Nursing Respite	5
Case Management	23
Diagnostic Services	185
Assistive Technology	505
ID/DD Waiver Services	
Total # Receiving Waiver Services	669

Transitions to the Community	
*ICF/IID (Regional Programs) to ICF/IID Community Homes	3
**ICF/IID to the community	17

^{*}Transitions from ICF/IID (Regional Programs) to ICF/IID Community Homes are individuals that transition from ICF/IID on campus to 10-Bed ICF/IID Community Homes.

^{**}Transition from ICF/IID (both campus and 10-bed ICF/IID) are individuals that transition to homes in the community (either home with family or supervised living programs). This also includes all DMH certified supervised living programs.

Boswell Regional Center, located in Magee, provides individuals with intellectual and developmental disabilities a comprehensive array of services.

Individuals Served Boswell Regional Center in FY 2014

ICF/IID Services	
Campus Residential	125
ICF/IID Community Homes	54
Work Activity (campus)	84
Community Services	
Supervised Living	149
Supported Living	28
Home/Community Services	41
Supported Employment	43
Case Management	12
Pre-Vocational	106
Crisis Support/Respite	47
Day Service Adult	85
HCBS Support Coordination/Waiver	286
Other Support Services	
Diagnostic and Evaluation Services	105

Transitions to the Community	
ICF/IID (Regional Programs) to ICF/IID Community Homes	23
ICF/IID to the community	36

The Mississippi Adolescent Center is a residential program located in Brookhaven dedicated to providing adolescents with intellectual and/or developmental disabilities an individualized array of rehabilitation service options.

Individuals Served MS Adolescent Center in FY 2014

Total Served
44
Transitions to the Community
11

Early Intervention

Services are provided to children birth to age three who have an intellectual and/or developmental disability (IDD) or who are at risk for such. Services include comprehensive and multidisciplinary evaluations, speech/language therapy, occupational therapy, physical therapy, and educational interventions. The program is in collaboration with the Mississippi Department of Health's First Steps Early Intervention Program. In FY 2014, 122 individuals were served.

Work Activity Centers

Work Activity Centers are provided for individuals 16 years and older who have IDD. The service assists individuals in increasing their productivity and self-sufficiency and provides opportunities for community integration. **In FY 2014, 887 individuals were served.**

Case Management

Services assist individuals with IDD in gaining access to any needed social, medical, and/or educational services in order to live successfully in the community. **In FY 2014, 326 individuals were served.**

Community Living

Services are provided to offer needed supervision, monitor health and physical conditions, and assist with activities of daily living. Community Living provides different levels of assistance ranging from 24 hours a day, seven days a week to weekly contact. This service includes supported living, supervised living and IDD certified group homes. **In FY 2014, 655 individuals were served.**

Supported Employment

Supported Employment services are designed to increase the independence, community integration, and productivity of people by assisting them in finding and keeping community employment. The service consists of such elements as recruitment of individuals from other services to competitive employment, job finding, matching the individual to appropriate jobs, and employment maintenance. In FY 2014, 382 individuals were served.



Home and Community Supports

Services are provided to meet the daily living requirements of individuals and to help ensure adequate support so the individuals can be maintained at home or in the community. In FY 2014, 1,226 individuals were served.

Day Services - Adult

Day Habilitation is a community program for people who typically are more severely involved and require a greater degree of assistance with activities of daily living. In FY 2014, 472 individuals were served.

In-Home Nursing Respite

In-home Nursing Respite services are provided to individuals on a short-term basis for the purpose of giving the family a break. In FY 2014, 201 individuals were served.

Occupational Therapy, Physical Therapy and Speech/Language Therapy

These therapies are provided by therapists licensed according to state law for their respective duties and regulations and are approved Medicaid providers. In FY 2014, 23 individuals were served.

Prevocational Services

Services are designed to lead to vocational skill development in order to obtain community employment. In FY 2014, 1,040 individuals were served.

Support Coordination

Services are designed to assist individuals in accessing services in the community which meet their individual needs and prevent or delay placement away from their home and community. In FY 2014, 2,189 individuals were served.

Supervised Residential Habilitation

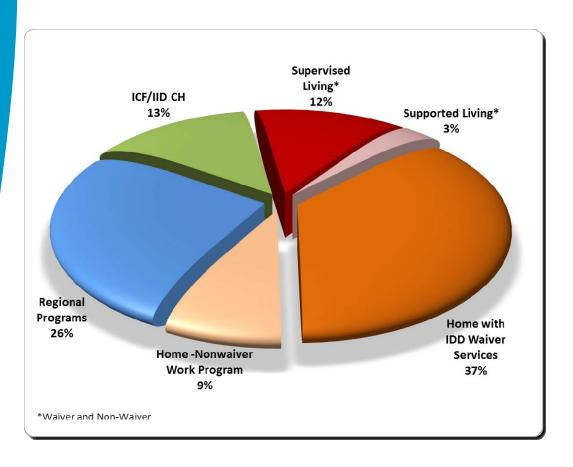
Services provide 24 hours a day, seven days a week on-site support and supervision for individuals living in the community. In FY 2014, 471 individuals were served.

Supported Employment

Services are designed to increase independence, community integration and productivity of individuals with intellectual/ developmental disabilities by assisting them with finding and maintaining community employment. In FY 2014, 240 individuals were served.

Serving Individuals With Intellectual and Developmental Disabilities

Where Do They Live?



As of 6/30/14 per Bureau of Intellectual and Developmental Disabilities Monthly Data Report - Includes state and other DMH Certified Providers.