

Connecting Every Dimension of Health and Human Services

Mississippi 837

Submission Training



Introductions

Val Hewitt

Training Associate val.hewitt@feisystems.com

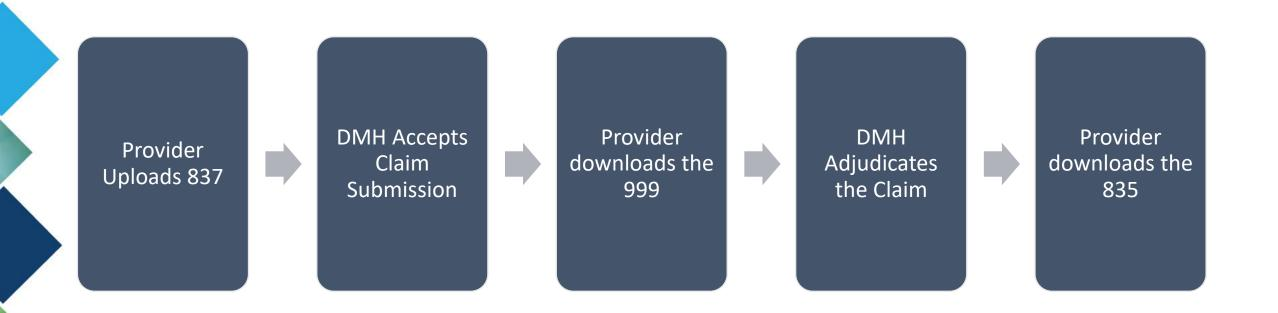


Agenda

- Submission process
- Checking for Errors
- Certification Process



837 Process





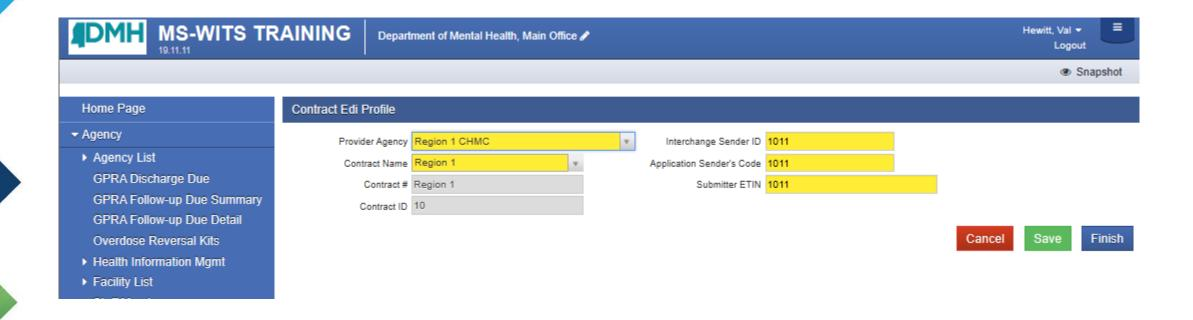
Instruction Table





Finding your Provider Contract ID

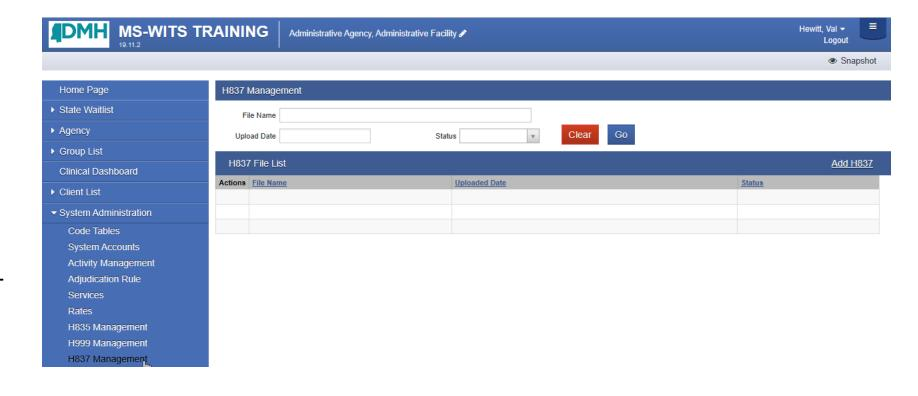
Agency> Contract Management > Contract EDi > Profile of the Contract





Submission Screen

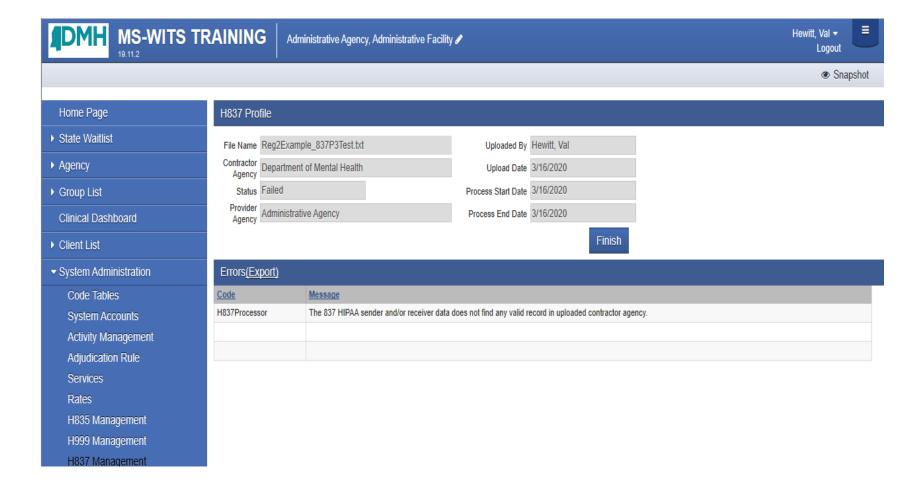
- File names may be any combination of letters, numbers and the underscore (_).
 Additional special characters are not allowed.
- Files must use a .DAT or .TXT extension.





Reviewing the Submission

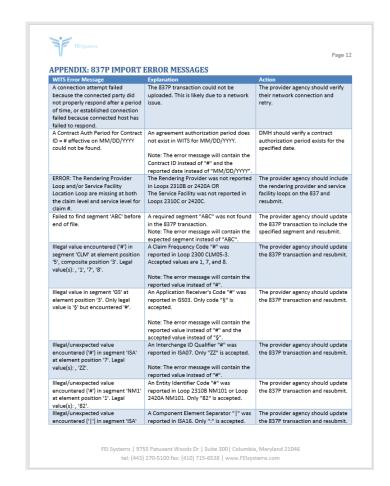
Submissions take up to five minutes to process!





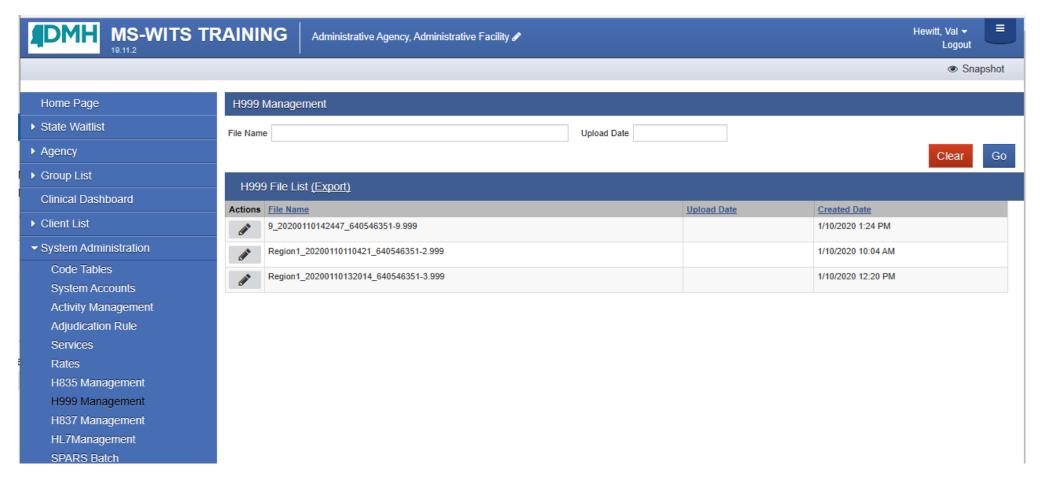
Fixing Errors

Submissions take up to five minutes to process!



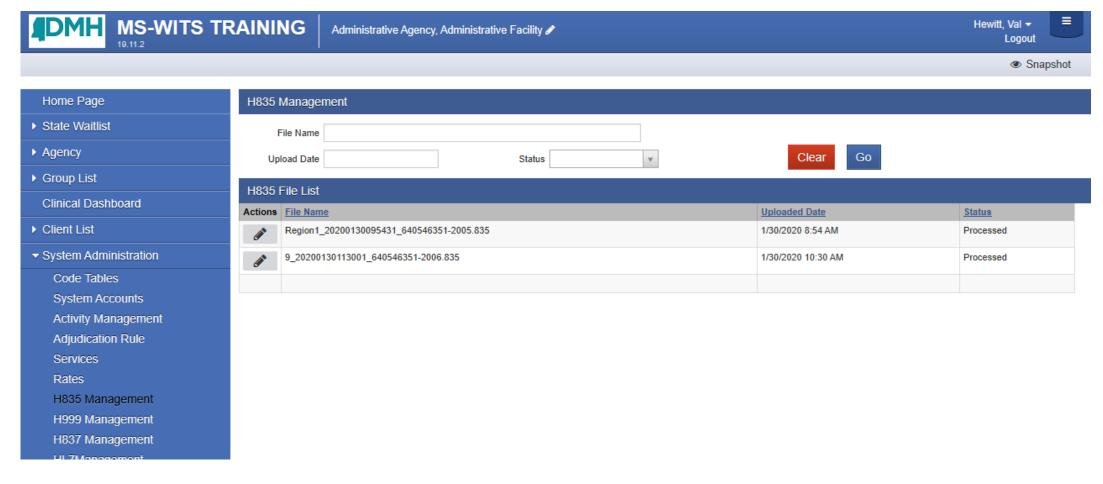


H999





H835





Pre-Requisites

- The provider uploads an 837P to the testing environment. If there are submission errors, the 837P should be corrected and resubmitted.
- The provider agency downloads the 999 transaction.
- Mississippi DMH adjudicates claim(s).
- The provider agency downloads the 835 transaction.



Test Cycles

- An established contractual relationship with Mississippi DMH to provide treatment services.
- A Business Associate Agreement (BAA) with Mississippi DMH.
- Login credentials to the MS WITS testing environment.
- The ability to create 837P transactions in accordance with this document.
- Notification to Mississippi DMH that they will submit 837P transactions in lieu of entering encounters in MS WITS. The notification must include:
 - Point of contact (name, title, telephone number, and email address).
 - Agreement to complete a testing cycle consisting of three test 837P transactions over a four-week period.
 - Expected submission date of the first test 837P transaction.



Cycle 1

- The goal of this cycle is to successfully submit a simple 837P that meets syntax and formatting requirements. The 837P should contain a single claim for a single client.
- In this cycle, provider agencies should become familiar with uploading the 837P, viewing and correcting submission errors, and downloading the 999 and 835.

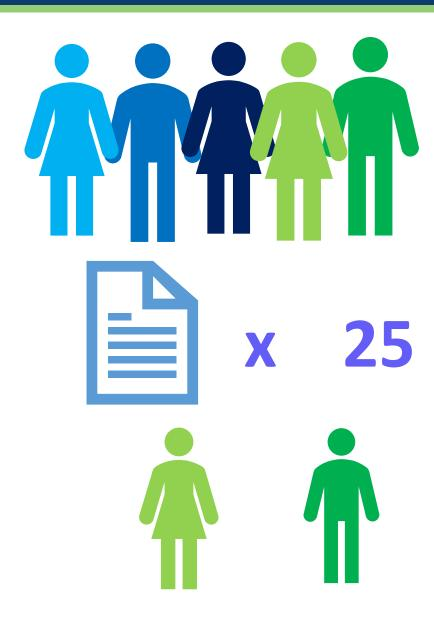






Cycle 2

- The goal of this cycle is to successfully submit a more complex 837P.
- The 837P should include at least:
 - 5 clients
 - 25 claims
 - 2 rendering providers



12/2019

Cycle 3

- The goal of this cycle is to successfully submit an 837P with adjustments and duplicate claims.
 The 837P should include:
 - An adjustment to a claim that was adjudicated in a previous test cycle
 - A duplicate claim that was adjudicated in a previous test cycle.







Certification

- Successfully complete three testing cycles.
- DMH will provide login credentials to the WITS Production Environment.



Support

Please have the following information available when contacting Mississippi DMH:

- Provider agency name
- Point of contact, including name, title, telephone number, and email address
- 837P file name
- Upload date
- Error message (if applicable)

